## State and local pension reform since the financial crisis

Authors: Jean-Pierre Aubry, Caroline V. Crawford

Persistent link: http://hdl.handle.net/2345/bc-ir:107285

This work is posted on eScholarship@BC, Boston College University Libraries.

Chestnut Hill, Mass.: Center for Retirement Research at Boston College, January 2017

These materials are made available for use in research, teaching and private study, pursuant to U.S. Copyright Law. The user must assume full responsibility for any use of the materials, including but not limited to, infringement of copyright and publication rights of reproduced materials. Any materials used for academic research or otherwise should be fully credited with the source. The publisher or original authors may retain copyright to the materials.



CENTER for RETIREMENT RESEARCH at BOSTON COLLEGE

STATE AND LOCAL PENSION PLANS

Number 54, January 2017

# STATE AND LOCAL PENSION REFORM SINCE THE FINANCIAL CRISIS

By Jean-Pierre Aubry and Caroline V. Crawford\*

## Introduction

In the wake of the financial crisis, many state and local pension plans have reduced benefits and increased required employee contributions to curb rising employer costs. While past research suggests that most state plans have made some changes, little information is available about reforms at the local level.¹ This *brief* documents and compares the reform patterns for over 200 major state and local plans between 2009 and 2014 and investigates how and why the changes were made.

The discussion proceeds as follows. The first section describes the data and methodology. The second section provides background on legal protections that might impede changes in benefits for current employees. The third section catalogues and compares the benefit reforms made since the financial crisis – separately assessing reforms applied to current employees and to new hires. The fourth section

introduces a regression analysis to better understand what factors have motivated both reforms overall and reforms aimed at current employees. The fifth section presents the regression results. The final section concludes that, unsurprisingly, the biggest factor related to reforms overall was the cost of the plan relative to the total revenue of its sponsoring government, while the main factor related to reforms for current employees was the strength of state legal protections for benefits.

## DATA AND METHODOLOGY

The sample for this study covers all 114 state plans and 46 local plans from the *Public Plans Database* (PPD) and an additional 86 local plans. In total, the sample includes the major plans for every state, as

\* Jean-Pierre Aubry is associate director of state and local research at the Center for Retirement Research at Boston College (CRR). Caroline V. Crawford is a research associate at the CRR. The authors thank David Blitzstein, Keith Brainard, Steven Kreisberg, and Ian Lanoff for helpful comments.

LEARN MORE —

Search for other publications on this topic at: crr.bc.edu

well as major local plans from 102 cities, 22 counties, and 8 school districts. To be geographically representative, the sample of local plans is designed to include the largest locally-run plans in each state. The sample represents about 97 percent of the assets in state-administered plans and 67 percent of the assets in locally-administered plans. The reason for the difference in coverage is that state plans are few and large, while local plans are many and often small.

Other data sources used in this study, in addition to the PPD, include plan actuarial valuations and financial reports. For the few local plans that did not publish a financial report, the reports of the sponsoring city, county, or school district are used. The analysis catalogues major changes to employee benefits for each year during 2009-2014. These include changes to employee contributions, COLAs, benefit factors, the period used to calculate final average salary, retirement age and tenure provisions, and plan type (defined benefit vs. defined contribution).<sup>2</sup> Additionally, changes are categorized by whether they applied to current employees or only to new employees.

## LEGAL PROTECTIONS

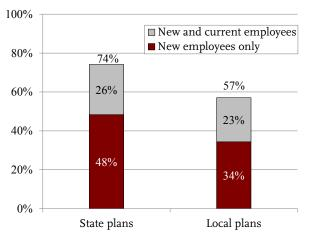
Before discussing the benefit changes, it is important to understand that many states have legal protections that constrain the ability to alter benefits for current employees. These protections vary significantly by state (see Table 1). The strongest protections are in states that prohibit reductions in both past and future benefit accruals for current employees. Such protections involve either explicit language on pensions in a state's constitution or the application of contract law.

At the other extreme are states with no legal protections, which treat pension benefits as a gratuity provided by the employer. Importantly, no states protect the benefits of new employees, making it much easier to cut benefits for this group.

## BENEFIT REFORM PATTERNS

Reflecting the differences in benefit protections, Figure 1 shows the percentage of states and localities making changes for both new and current employees. Two key points emerge. First, 74 percent of state plans made some type of reduction compared to 57

FIGURE 1. PERCENTAGE OF PLANS MAKING BENEFIT CHANGES, BY TYPE OF EMPLOYEE, 2009-2014



*Source:* Plan actuarial valuations (AVs) and comprehensive annual financial reports (CAFRs), (2009-2014).

TABLE 1. LEGAL BASIS FOR PROTECTION OF PUBLIC PENSION RIGHTS UNDER STATE LAWS

Legal basis	Benefit accruals protected			
	Past and future	Past and maybe future	Past only	None
State constitution	AK, IL, NY	AZ	HI, LA, MI	
Contract	CA, GA, KS, MA, NE, NH, NV, OR, PA, TN, VT, WA, WV	CO, ID, MD, MS, NJ, RI, SC	AL, AR, DE, FL, IA, KY, MO, MT, NC, ND, OK, SD, UT, VA	
Property	ME, WY	CT, NM	WI, OH	
Promissory estoppel <sup>a</sup>	MN			
Gratuity				IN, TX <sup>b</sup>

<sup>&</sup>lt;sup>a</sup> Promissory estoppel is the protection of a promise even where no contract has been explicitly stated.

<sup>&</sup>lt;sup>b</sup> In Texas, this gratuity approach applies only to state-administered plans. Accruals in many locally-administered plans are protected under the Texas constitution.

Sources: Munnell and Quinby (2012); and subsequent communications with plan administrators and legal experts.

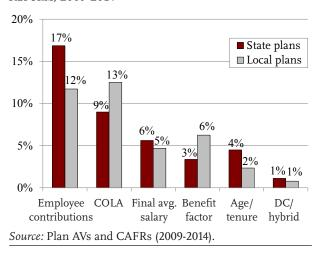
Issue in Brief

percent of local plans. Second, while the majority of plans reduced benefits only for new employees, about one-quarter also cut benefits for current employees. While the magnitude of the reforms varies substantially across plans, this *brief* focuses only on whether a reform was made.

## **CUTS FOR CURRENT EMPLOYEES**

The most common benefit reductions for current employees are increases to their pension contributions and reductions to the COLA (see Figure 2). While the increase in employee contributions does reduce an employee's net pension benefit (the portion of the benefit that is paid for by the employer), the prevalence of the reform suggests that it is viewed differently than direct reductions to benefits. In terms of the COLA, prior research by the Center revealed that, in many states, COLAs are not viewed as "core" benefits and have less protection under the law. As a result, they appear easier to cut than the benefit factor, the final average salary period, or retirement age and tenure provisions.<sup>3</sup>

Figure 2. Percentage of Plans Making Benefit Changes to Current Employees, by Type of Reform, 2009-2014



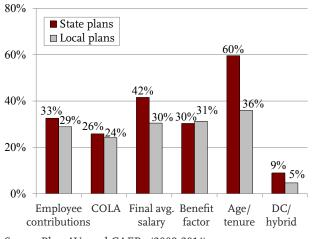
What is surprising is that a handful of state and local governments were able to make changes to current employee benefits beyond increases to employee contributions and cuts to COLAs. In these cases, the core benefits were reduced (see Appendix Table A1).

Such reductions were sometimes achieved through advance negotiations or compromises reached after cuts were challenged in court. For example, the Vermont Teachers' Retirement System enacted reform after negotiations with the National Education Association; and Rhode Island's Employees' Retirement System and Municipal Employees' Retirement System, after years of litigation, were able to reach a settlement with unions representing virtually all of the affected employees. In other cases, benefit reductions passed legal muster because they applied only to future benefit accruals in states where protections were limited to past accruals.

## CUTS FOR NEW EMPLOYEES

For new employees, the pattern of reform is somewhat different – reductions to core benefits are much more common (see Figure 3). The most common change was to increase the age and tenure required to claim benefits. The next most common changes were to reduce the benefit factor, lengthen the period used to calculate final average salary, and increase employee contributions. Interestingly, local plans are much less likely to increase age and tenure requirements than state plans. A possible explanation is that most police and fire plans are administered at the local level, and their employee unions are particularly sensitive to altering retirement ages.

Figure 3. Percentage of Plans Making Benefit Changes to New Employees, by Type of Reform, 2009-2014



Source: Plan AVs and CAFRs (2009-2014).

## REGRESSION ANALYSIS

A 2013 analysis by the Center suggests that plans tend to tailor their reforms to the nature and size of their pension challenge.<sup>4</sup> These initial findings highlight the importance of taking a closer look at what factors motivate and predict reform activity. To achieve this aim, the analysis used two probit regressions. The first regression investigates what motivates the decision to enact any benefit cuts at all. The second regression focuses – for the plans that have made reforms – on what motivates extending cuts to current employees, rather than limiting them to new hires.

The dependent variable for the first regression is whether the plan made any cuts between 2009 and 2014. If a plan reduced benefits in any way or raised employee contributions, it was flagged as making a reform. For the second regression, the sample is limited to only the plans that cut benefits. The dependent variable is the probability of making changes for current employees. As described below, the independent variables of interest for both regressions cover several 2009 plan characteristics to reflect the nature and size of the pension challenge faced prior to the reform period.

State or locally-run plan. As noted above, state-run plans appear to have greater reform activity than local plans. One reason may be that locally-run plans are much more likely to cover police and fire employees, so reform requires negotiating with unions that may have strong political influence.<sup>5</sup> Also, in smaller cities where the government is among the largest employers, cutting benefits can significantly impact the local economy.

Annual required contribution (ARC). ARC payments cover the plan's normal cost (the present value of benefits earned by employees for that year's employment) and amortize the unfunded liability (the gap between existing plan assets and benefit promises). Plans with a higher ARC as a percentage of revenue put more pressure on the overall budgets of their government sponsors, so they may be more likely to make reforms than less expensive plans.

*Employee contributions*. Plans with lower employee contributions are expected to be more likely to take advantage of this reform option.

Generosity of benefits. Plan generosity is measured by the average benefit paid to each employee divided by average salary. The hypothesis is that plans offering more generous benefits are more likely to see benefit reductions during periods of financial stress.

Strength of benefit protections. In general, state and local benefits for current employees enjoy strong legal protections. Yet, some variation exists. A handful of states have constitutional provisions that explicitly prevent reducing the benefits of current employees, while others have little or no protection. This variable captures whether a state has explicit constitutional protections. Stronger protections are expected to reduce the likelihood of benefit reductions.

## REGRESSION RESULTS

Figure 4 reports the effects of the independent variables on the probability of reform (see Appendix Table A2 for full results). The values represent the

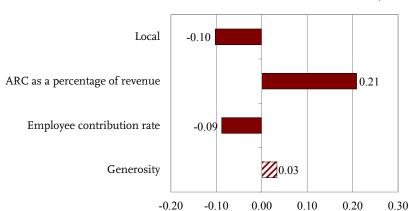


Figure 4. Effect of Plan Characteristics on Probability of Benefit Reform, 2009-2014

Notes: Solid bars are statistically significant. Values represent a one-standard-deviation change in the probability of each variable. *Sources:* Plan AVs and CAFRs (2009-2014); *Public Plans Database* (2009); U.S. Census (2009); and Munnell and Quinby (2012).

Issue in Brief

Local

ARC as a percentage of revenue

Employee contribution rate

0.00

-0.15

Generosity

Constitutional protection

Figure 5. Effect of Plan Characteristics and Constitutional Protection on Probability of Benefit Reform for Current Employees, 2009-2014

Notes: Solid bars are statistically significant. Values represent a one-standard-deviation change in the probability of each variable. *Sources*: Plan AVs and CAFRs (2009-2014); *Public Plans Database* (2009); U.S. Census (2009); and Munnell and Quinby (2012).

-0.10

-0.08

marginal effect of a one-standard-deviation change in each variable. For the most part, the variables have the expected relationship. Overall, local plans are less likely to reduce benefits than state plans. Across both state and local plans, plans with a higher ARC as a percentage of revenue are more likely to make cuts, as are plans with lower employee contributions. The coefficient for plan generosity has the expected sign, but is not statistically significant.

Figure 5 reports the effect of the independent variables on the probability of reform for current employees (see Appendix Table A3 for full results). None of the plan characteristics are statistically significant. The only statistically significant variable is the strength of the state's benefit protection. As expected, the results show that plans in states with strong benefit protections are less likely to make changes to current employee benefits.

## CONCLUSION

-0.05

0.00

-0.06

Since the financial crisis, state and local governments have enacted pension reforms to mitigate rising costs. The results of this analysis suggest that nearly three-quarters of state plans and over half of local plans have made some kind of pension reform since 2009. Moreover, nearly one-quarter of plans have made changes that impact current employees. The most common change is to increase employee contributions, but reductions in COLAs and pushing out the age and tenure eligibility for retirement have been used as well.

0.05

The regression results show that plans with a higher ARC as a percentage of total government revenue are more likely to experience plan changes, as are plans with lower employee contributions. This pattern is not surprising as plans with high ARCs, as a percentage of revenue, put greater budgetary pressure on governments, and increasing the employee contribution often avoids running afoul of the legal protection of benefits. Interestingly, plan characteristics do not make it any more likely that cuts are extended to current employees. Instead, the strength of a state's benefit protection was the only factor that mattered, significantly decreasing the likelihood of benefit cuts for this group.

## **ENDNOTES**

- 1 Munnell et al. (2013); Brainard and Brown (2016).
- 2 Employer actions such as increasing their own contributions, lowering the assumed return, or changing amortization methods were outside the scope of this *brief*.
- 3 Munnell, Aubry, and Cafarelli (2016).
- 4 Munnell et al. (2013).
- 5 Ninety percent of police and fire employees are covered under a local plan.

## REFERENCES

- Brainard, Keith and Alex Brown. 2016. "Significant Reforms to State Retirement Systems." Washington, DC: National Association of State Retirement Administrators.
- Munnell, Alicia H., Jean-Pierre Aubry, and Mark Cafarelli. 2016. "COLA Cuts in State-Local Pensions." *Journal of Pension Economics and Finance* 15(3): 311-332.
- Munnell, Alicia H., Jean-Pierre Aubry, Anek Belbase, and Joshua Hurwitz. 2013. "State and Local Pension Costs: Pre-Crisis, Post-Crisis, and Post-Reform." *State and Local Plans Issue in Brief* 30. Chestnut Hill, MA: Center for Retirement Research at Boston College.
- Munnell, Alicia H. and Laura Quinby. 2012. "Legal Constraints on Changes in State and Local Pensions." *State and Local Plans Issue in Brief* 25. Chestnut Hill, MA: Center for Retirement Research at Boston College.
- Public Plans Database. 2009. Center for Retirement Research at Boston College, Center for State and Local Government Excellence, and National Association of State Retirement Administrators.
- U.S. Census Bureau. 2009. *State and Local Government Finances*. Washington, DC.

# APPENDIX

Table A1. Plans Making Changes to Current Emp	Table A1. Plans Making Changes to Current Employee Core Benefits, 2009-2014				
Strength of protection	Explanation				
Plan name					
Constitutional					
Detroit Police and Fire Retirement System*	Agreement reached after negotiations.				
Detroit General Retirement System*	City bankruptcy prompted vote by plan participants.				
Fort Worth Employees' Retirement Funda*	Reforms apply to future service, ongoing litigation.				
Contract: Past and future accruals					
Vermont Teachers' Retirement System	Agreement reached after negotiations.				
Contract: Past and maybe future accruals					
Baltimore Fire and Police Employees' Retirement System	Passed after litigation.				
Rhode Island Employees' Retirement System $^*$	Reached settlement after litigation. <sup>b</sup>				
Rhode Island Municipal Employees' Retirement System*	Reached settlement after litigation. <sup>b</sup>				
Contract: Past accruals only					
Arkansas Teacher Retirement System*	Reforms apply to future service.				
Lexington Policemen's and Firefighters' Retirement $\operatorname{Fund}^*$	Accruals before retirement are not protected.				
Miami Firefighters' and Police Officers' Retirement Trust	Non-vested employees are not protected.				
Newport News Employees' Retirement Fund	Reforms apply to future service.				
North Dakota Teachers' Retirement Fund $^{c*}$	No legal action.				
Pensacola General Pension and Retirement Fund*	Reforms apply to future service.				
South Dakota Retirement System	Reforms apply to future service.				
Virginia Retirement System <sup>d</sup>	Accruals before retirement are not protected.				
Property-based approach: Past accruals only					
Cincinnati Retirement System*	Reached settlement after litigation.				
Milwaukee County Employees' Retirement System	Reforms apply to future service.				
Ohio Public Employees Retirement System*	Accruals before retirement are not protected.				

<sup>\*</sup> Reviewed by plan sponsor.

<sup>&</sup>lt;sup>a</sup> While Texas views benefits provided by state-administered pension plans as a gratuity, the benefits provided by some locally-administered plans, such as Fort Worth Employees, are protected in the state constitution.

<sup>&</sup>lt;sup>b</sup> A 2015 settlement was reached between the Rhode Island Employees' Retirement System and Municipal Employees' Retirement System and six of the nine unions, representing 99 percent of affected state employees.

<sup>&</sup>lt;sup>c</sup> Some constitutional protection may be available, but the extent of that protection has not been tested in litigation.

<sup>&</sup>lt;sup>d</sup> Data from the National Conference on Public Employee Retirement Systems (NCPERS) states that retirement benefits do not vest until a member qualifies for retirement. Based on existing case law, legal policy analysts at the Virginia Retirement System were unable to confirm or deny that its plan benefits are protected as NCPERS describes.

Sources: Plan AVs and CAFRs (2009-2014); Munnell and Quinby (2012).

Issue in Brief

Table A2. Marginal Effects of Plan Characteristics on Benefit Reform, 2009-2014

	Marginal effects
Local	-0.21***
	(0.07)
ARC as a percentage of revenue	5.10***
	(1.18)
Employee contribution rate	-2.31**
	(0.97)
Generosity	0.19
	(0.20)
Sample size	208
R-squared	0.12

Note: Marginal effects are significant at the 1-percent level (\*\*\*) or 5-percent level (\*\*\*). The sample was reduced from 246 to 208 after excluding state plans that had no state government ARC and plans with missing data.

Sources: Plan AVs and CAFRs (2009-2014); PPD (2009); U.S. Census (2009); and Munnell and Quinby (2012).

Table A3. Marginal Effects of Plan Characteristics & Constitutional Protection on Benefit Reforms for Current Employees, 2009-2014

Marginal effects
0.08
(0.09)
-0.52
(1.01)
0.02
(1.47)
-0.46
(0.35)
-0.20**
(0.09)
139
0.04

Note: Marginal effects are significant at the 5-percent level (\*\*). The sample was reduced from 246 to 139 after excluding state plans that had no state government ARC, plans with missing data, and plans that made no reform to benefits during this time period.

Sources: Plan AVs and CAFRs (2009-2014); PPD (2009); U.S. Census (2009); and Munnell and Quinby (2012).

## ABOUT THE CENTER

The mission of the Center for Retirement Research at Boston College is to produce first-class research and educational tools and forge a strong link between the academic community and decision-makers in the public and private sectors around an issue of critical importance to the nation's future. To achieve this mission, the Center sponsors a wide variety of research projects, transmits new findings to a broad audience, trains new scholars, and broadens access to valuable data sources. Since its inception in 1998, the Center has established a reputation as an authoritative source of information on all major aspects of the retirement income debate.

## Affiliated Institutions

The Brookings Institution Syracuse University Urban Institute

## CONTACT INFORMATION

Center for Retirement Research Boston College Hovey House 140 Commonwealth Avenue Chestnut Hill, MA 02467-3808 Phone: (617) 552-1762

Fax: (617) 552-0191 E-mail: crr@bc.edu Website: http://crr.bc.edu



Visit the:

PUBLIC PLANS DATABASE

publicplansdata.org

© 2017, by Trustees of Boston College, Center for Retirement Research. All rights reserved. Short sections of text, not to exceed two paragraphs, may be quoted without explicit permission provided that the authors are identified and full credit, including copyright notice, is given to Trustees of Boston College, Center for Retirement Research.

The CRR gratefully acknowledges the Center for State and Local Government Excellence for its support of this research. The Center for State and Local Government Excellence (http://www.slge.org) is a proud partner in seeking retirement security for public sector employees, part of its mission to attract and retain talented individuals to public service. The opinions and conclusions expressed in this *brief* are solely those of the authors and do not represent the opinions or policy of the CRR or the Center for State and Local Government Excellence.