Quality of employment and lifesatisfaction: A relationship that matters for older workers

Authors: Jessica K. M. Johnson, Marcie Pitt-Catsouphes, Elyssa Besen, Michael A. Smyer, Christina Matz-Costa

Persistent link: http://hdl.handle.net/2345/3537

This work is posted on eScholarship@BC, Boston College University Libraries.

Chestnut Hill, Mass.: Sloan Center on Aging & Work at Boston College, 2008

This work is licensed under the Creative Commons Attribution-NonCommercial 3.0 Unported License (http://creativecommons.org/licenses/by-nc/3.0/).



ISSUE BRIEF 13
FEBRUARY, 2008

QUALITY OF EMPLOYMENT AND LIFE SATISFACTION: A RELATIONSHIP THAT MATTERS FOR OLDER WORKERS

by Jessica K. M. Johnson, Marcie Pitt-Catsouphes, Elyssa Besen, Michael Smyer, and Christina Matz-Costa

This Issue Brief offers insights about how employment experiences affect the life satisfaction of older workers. We explore the following questions:

- Why does employee well-being and life satisfaction matter to employers?
- What factors affect life satisfaction?
- Is there a connection between working and life satisfaction?
- What factors explain variation in the life satisfaction of older workers?

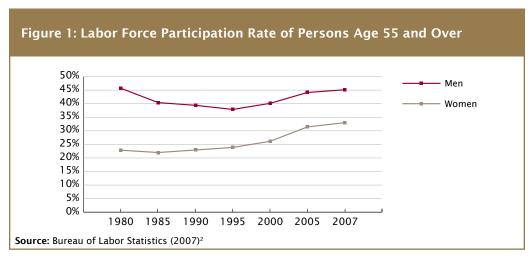
Introduction

During the last half of the 20th century, the labor force participation rates of people aged 55 and older dropped. However, beginning in the mid 1990s, there was a "turning of the tide," and these rates started to rise, particularly among women (see Figure 1).1

Several factors have contributed to the new trends in later retirement. The increase in the labor force participation of older workers reflects both societal

shifts as well as changes in the lives of older workers. Economic conditions, occupation-specific labor force shortages, and new attitudes about aging and work have affected older workers' decisions about continued labor force participation. There have also been changes in the experience of older workers themselves that affect their decisions about work and retirement. The improved health status of older adults has increased life expectancy of both men and women.3 As a result, a greater percentage of older workers are physically able to continue to work. The assessments that older workers make about the adequacy of their financial resources affects their decisions as well. In fact, a minority of Baby Boomers (approximately one-quarter) report that they are very confident that they will have enough money to live comfortably in retirement.4 In summary, older people are increasingly finding that they either want to work and/or they have work.5

Recent studies suggest that employment—particularly having a job that is a quality job and one that fits with the employees' priorities and preferences—contributes to the quality of life and life satisfaction of older workers.⁶ Life satisfaction has also been linked to employee's work behaviors, including job performance; therefore, life satisfaction is a topic of interest for organizations striving to be employers-of-choice.

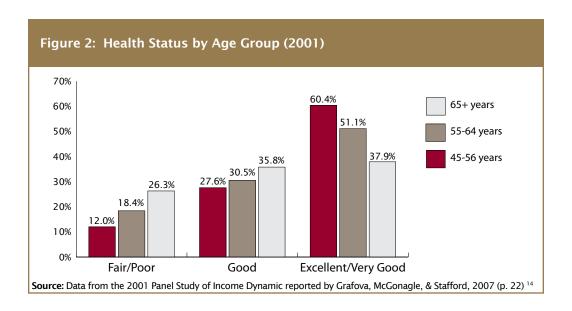


Why does employee well-being and life satisfaction matter to employers?

Employee well-being affects four aspects of work: job performance, absenteeism, turnover, and organizational commitment.⁷ This relationship can work both ways: high well-being can have a positive impact on work behaviors, and positive work experiences have a positive impact on well-being. There is also a connection between life satisfaction and well-being: people with higher life satisfaction also report greater well-being.⁷

■ Job Performance: At the workplace, managers observe that workers who are "happy" tend to have higher job performance than workers who are less happy. Life satisfaction may influence (moderate) the relationship between job satisfaction and performance; that is, the link between job satisfaction and performance tends to be present only if the employee also reports high levels of well-being (i.e., life satisfaction). As a consequence, it is important for employers to pay attention to employees' well-being as well as their job satisfaction.

- Absenteeism: Workers with higher levels of life satisfaction and well-being have lower levels of absenteeism.^{10,7}
- Unwanted Turnover: Regardless of job satisfaction levels, employees with higher well-being are less likely to turnover.¹¹ Life satisfaction and wellbeing also influence the relationship between turnover and job satisfaction; employees are more likely to turnover when both their wellbeing and job satisfaction are low.
- Organizational Commitment: There are connections between life satisfaction and organizational commitment. High levels of organizational commitment are related to greater life satisfaction (and vice versa).¹² Organizational commitment may in turn lead to lower absenteeism, lower turnover, greater job satisfaction and job performance. Finally, employees with higher levels of life satisfaction are more likely to display organizational citizenship behaviors, such as assisting colleagues.¹³



What factors affect life satisfaction?

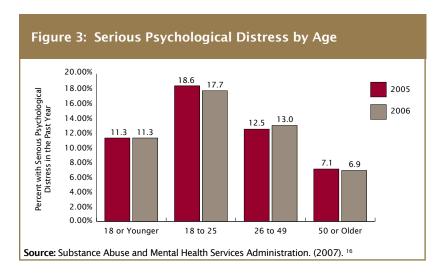
Life satisfaction reflects our assessments of many different facets of our lives, such as physical health, wealth, mental health, social relationships, and our sense of accomplishment (such as through paid and unpaid work).

Physical Health and Age: In 2001, 82% of people between the ages of 50-64 reported being in good to excellent health, with 42% being in very good or excellent health.¹⁴ Two-thirds (68%) of those age 65-79 assessed their health as good or excellent (see Figure 2). ¹⁴

Wealth and Age: According to the "Income-to-Needs" standards established by the Census Bureau, the highest income-to-needs ratios are reported for people 50-64 years of age, compared to those under the age of 50 or those ages 65-79. However, when looking only at those who report they are in excellent health, the ratio of income-to-needs improves with age.¹⁴

Mental Health and Age: Mental disorders are the leading cause of disability in the U.S. for ages

15-44.¹⁵ This has direct implications for employee well-being and productivity. There are many ways to assess mental health. One set of questions used by the National Health Survey found that psychological distress is highest among 17-44 year olds, it decreases for 45-64 year olds, and then increases slightly among 65-79 year olds.¹⁶ As noted in Figure 3 below, adults 50 years of age and older are less likely than younger adults to exhibit serious psychological distress in the preceding year.¹⁶

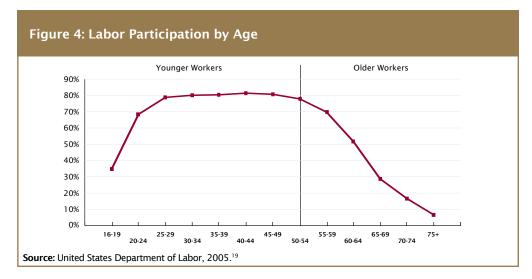


Social Relationships: Research has shown that social relationships—at home, in the community, and at the workplace—play a large role in satisfaction with life ratings.¹⁷ Some older workers report that one of the benefits of work is the opportunity to form relationships with other employees. In general, people 50-64 years of age have larger social networks than those 65-79 years of age.¹⁸

Accomplishments Through Paid/Unpaid Work and Age: Life satisfaction reflects our perceptions of the

meaningfulness of our lives. Personal accomplishments achieved through paid work and through unpaid work at home and in the community can contribute to a sense of satisfaction with life.

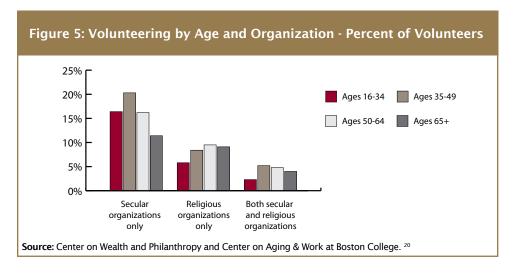
As pointed out earlier, higher percentages of older workers are participating in the labor force in comparison to years past. However, the percentage of people working declines with age, beginning at around age fifty (See Figure 4.)



Issue Brief I

The number of hours spent on volunteer activities increases with age. On average, approximately 29% of all civilian adults volunteered from September 2004 to September 2005 (with an average of 126)

total volunteer hours), of those, 30.7% were 50-64 years old (with an average of 136.5 total hours), and 24.8% were 65+ years old (with an average total of 175 hours) (see Figure 5).²⁰



Are people more or less satisfied with their lives as they age?

Some studies have found that life satisfaction is relatively stable over one's life course.²¹ That is, people who have high life satisfaction as young adults are likely to also have high life satisfaction later in life. However, there is also some evidence that life satisfaction may fluctuate from age to age, at least in some countries. For example, in one study, 24% of Danes between the ages of 62 and 77 identified the decade between age 30 and 39 as the most satisfying decade of their lives; only 8% identified the current decade (i.e., a decade in later-life) as the most satisfying decade of their lives.²²

Is there a connection between working and life satisfaction?

In general, high quality jobs support people's financial, social, physical, and emotional well-being.^{23, 24, 25} Although there is a lot of information about the life satisfaction of older people, there has been very little research conducted about the life satisfaction of those older people who work, either compared to younger workers or compared to older people who do not participate in the labor force.

Data from the 2002 National Study of the Changing Workforce suggests that wage and salaried workers aged 54 and older are more likely to report being "very satisfied" with their lives than younger workers.²⁶

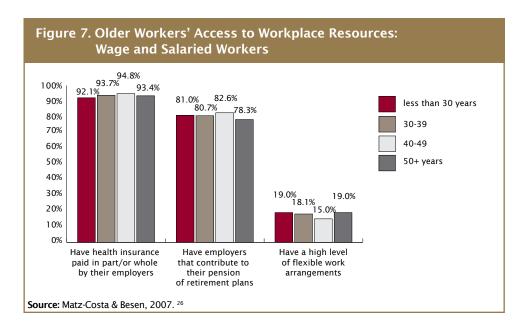


Issue Brief I

Are there differences in life satisfaction of older adults who are in the workforce versus those who are not?

Although the research findings are a bit mixed,²⁷ it appears that working might be beneficial for older adults, particularly for those who want to work and are healthy enough to work. One study of individuals aged 65 and above found a relationship between life satisfaction and employment, even when controlling

for the impact of perceived social support, one of the potential benefits of work.²⁸ A different investigation focused on people between the ages of 59 and 69 and found that individuals who retired between 2000 and 2002 reported lower levels of well-being than those who continued to work.²⁹



What factors explain variation in the life satisfaction of older workers?

We used data from the 2002 National Study of the Changing Workforce, wage and salaried workers, to identify factors that explain variation in the life satisfaction of older workers.²⁶ There were 681 individuals aged 50 and older who responded to this survey.

Who are these older workers?

Many had access to health insurance—paid in part or full by their employers, workplace retirement benefits, and a high number of flexible work options (see Figure 7).

- These workers were, on average, 57 years old.
- About 60.6% of them worked for private forprofit businesses.
- They typically had one other person in their immediate families.
- In 2002, they personally earned a mean of \$44,988 and their partners (if they were married/partnered) earned a mean of \$47,504.
- Most were female, white, non-Hispanic, and in good health.

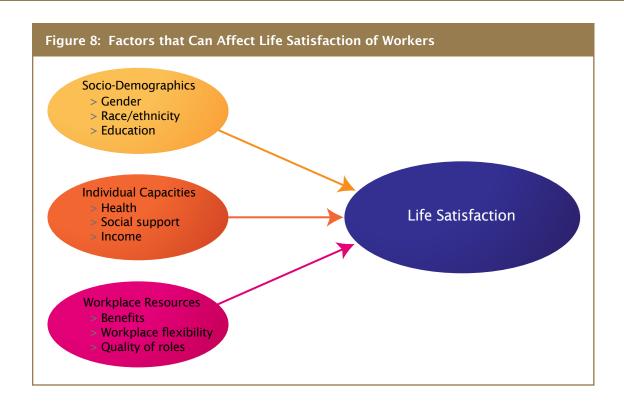


Figure 8 summarizes the categories of information that we anticipated would affect the life satisfaction of older workers.

Which older workers are satisfied with their lives?

The data suggest that the following factors explained variation in life satisfaction:

Socio-Demographic Characteristics: Among older workers, the odds of being very satisfied with life are:

- 63.6% higher for females than for males
- 45.3% lower for white non-Hispanics than for people of other ethnic/racial backgrounds
- 8.5% higher with every additional year in age

Individual Capacities: Among older workers, the odds of being very satisfied with life are:

- 187.8% higher for those in good or excellent health than for those poor or fair health
- 146.5% higher for those living with spouses or partners than for those in other living arrangements
- 105.1% higher for those with extra money to save or invest after monthly expenses than for those without such additional funds

Workplace Resources: Among older workers, the odds of being very satisfied with life are:

- 52.2% higher for those who have employers that contribute to their pension or retirement plans than for those who do not
- 67.4% higher for those who have a high level of flexibility on the job than for those who do not.

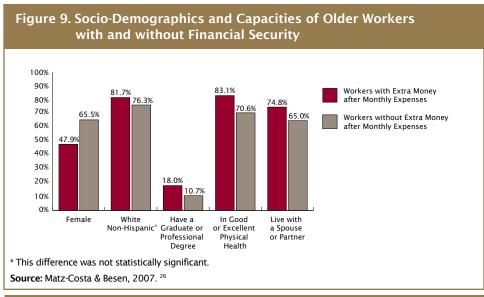
What factors did not help to explain variation in life satisfaction?

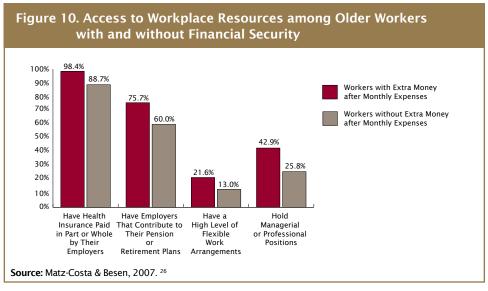
- Whether or not older workers have a graduate/ professional degree or whether they hold professional or managerial positions.
- Whether they have health insurance paid in part or full by their employers (This result may, in part, reflect the fact that some of these older workers do have access to health insurance, but perhaps not from their own employer. This may be through a spouse's employer, for example).

The big surprise was that personal income - measured in absolute dollars and cents - did not explain variation in life satisfaction, although (as noted above) having extra money after monthly expenses did.

On average, the older workers who reported that they did not have extra money after paying for monthly expenses personally earned \$33,391. Their partners earned an average of \$36,419. Approximately 34.8% of those without extra money are very satisfied with their lives, in contrast to the 48.6% of the older workers group, in general. The workers who reported that they did not have extra money after paying for monthly expenses were significantly more likely than those with extra money to be female and significantly less likely to have a graduate or professional degree, be in good health, and live with a partner (see Figure 9).

In addition, these older workers without extra money have access to fewer workplace resources (such as benefits, workplace flexibility, etc.) than those with extra money (see Figure 10).





Implications for Employers

As expected, socio-demographics, health, social support and finances play strong roles in the achievement of life satisfaction among older workers.

Of particular importance to employers, however, is that even when controlling for the influence of such individual characteristics and capacities, access to higher levels of workplace resources – including options for flexible work—clearly increases the likelihood of higher life satisfaction among older worker.

Given the links between life satisfaction and positive work behaviors, the adoption of practices such as flexible work options may result in benefits both for the organization as well as older workers.

About the National Study of the Changing Workforce

Many of the findings discussed in this Issue Brief are the result of new analyses of wage and salaried workers who responded to the 2002 National Study of the Changing Workforce (NSCW) and provided their ages.

The National Study of the Changing Workforce (NSCW) is conducted every five years. It surveys large samples of the U.S. workforce to collect information about both the work and personal lives of U.S. workers. The NSCW builds upon and expands the scope of the U.S. Department of Labor's Quality of Employment Survey, which was discontinued following 1977 data collection. Data from the NSCW surveys (1992, 1997, and 2002) are available (www.familiesandwork.org) for use by other researchers and have been extensively analyzed with many findings presented and published. Numerous reports presenting findings from different analyses of the NSCW can be found on the website of the Families and Work Institute

The Center on Aging & Work/Workplace Flexibility at Boston College, funded by the Alfred P. Sloan Foundation, is a unique research center established in 2005. The Center works in partnership with decision-makers at the workplace to design and implement rigorous investigations that will help the American business community prepare for the opportunities and challenges associated with the aging workforce. The Center focuses on flexible work options because these are a particularly important element of innovative employer responses to the aging workforce. The studies conducted by the Center are examining employers' adoption of a range of flexible work options, the implementation of them at the workplace, their use by older workers, and their impact on business and older workers.

The Center's multi-disciplinary core research team is comprised of more than 20 social scientists from disciplines including economics, social work, psychology, and sociology. The investigators have strong expertise in the field of aging research. In addition, the Center has a workplace advisory group (SENIOR Advisors) to ensure that the priorities and perspectives of business leaders frame the Center's activities and a Research Advisory Committee that provides advice and consultation on the Center's individual research projects and strategic direction. The Center is directed by Marcie Pitt-Catsouphes, Ph.D., and Michael A. Smyer, Ph.D.

Jessica K. M. Johnson, MSW, MPA, is a fourth-year doctoral student at the Boston College Graduate School of Social Work. She received her BA from Boston College and her MSW and MPA from Columbia University. Her research interests are in the areas of aging and social security, the health and well-being of elders, cross-cultural and cross-national gerontology, social networks, and poverty.

Marcie Pitt-Catsouphes, Ph.D., is an Associate Professor at the Boston College Graduate School of Social Work. She received her B.A. from Tufts University, M.S.P. from Boston College, and Ph.D. from Boston University. She is the Co-Principal Investigator of the Boston College National Study of Business Strategy and Workforce Development and the Age and Generations Study. She is the founder of the Sloan Work and Family Research Network, which provides resources about working families to business leaders and state legislators, as well as to academics around the world. Dr. Pitt-Catsouphes was a 2007 recipient of the Work/Life Legacy Award.

Elyssa Besen is a Research Assistant at the Center on Aging & Work at Boston College and a 1st year doctoral student in the Department of Psychology at BC. Elyssa earned her BA in Psychology from Brandeis University. She is interested in studying the impact of work on adult development.

Michael A. Smyer, Ph.D., is a Professor in the Department of Psychology at Boston College. A licensed clinical psychologist, he received his Ph.D. in personality and clinical psychology from Duke University and a B.A. in psychology from Yale University. Dr. Smyer was awarded the M. Powell Lawton Award for distinguished contributions to clinical geropsychology, sponsored by the American Psychological Association and the Retirement Research Foundation. He is the Co-Principal Investigator of the Boston College National Study of Business Strategy and Workforce Development and the Age and Generations Study.

Christina Matz-Costa, MSW, is a Research Associate at the Center on Aging & Work at Boston College and a fourth year doctoral student in the Graduate School of Social Work at BC. Christina earned an MSW degree from Boston College and a BA in Psychology from UMass Amherst. She has co-authored publications in the areas of work-family and employer response to the aging of the workforce.

References:

- Mosisa, A., & Hipple, S. (2006, October). Trends in labor force participation in the United States. *Monthly Labor Review, 129*(10), 35-57.
- ² Bureau of Labor Statistics (2007). Current Population Survey 1990-2007. Retrieved on November 1, 2007 from http://data.bls.gov/PDQ/outside.jsp?survey=In.
- ³ Pfizer (2007, January). The Health Status of Older Adults. Retrieved on November 5, 2007 from http://www.pfizer.com/files/products/The_Health_Status_of_Older_Adults_2007.pdf
- 4 Retirement Confidence Survey (2007). Saving for Retirement in America. Retrieved November 5, 2007, from http://www.ebri.org/surveys/rcs/2007.
- ⁵ Smyer, M., & Pitt-Catsouphes, M. (2007). The meanings of work for older workers. *Generations: Journal of the American Society on Aging, 31*(1), 23-30.
- ⁶ James, J.B., & Spiro, A. III. (2006). The impact of work on psychological health and well-being of older Americans. In J. James, P. Wink, & K.W. Schaie (Eds.), *The crown of life: The dynamics of the early post retirement period.* New York: Springer Publishing.
- Warr, P. (1999). Well-being and the workplace. In D. Kahneman, E. Diener, and N. Schwarz (Eds.), Well-being: The Foundations of Hedonic Psychology (pp. 392-412). New York, NY: Russell Sage Foundation.
- ⁸ Judge, T.A., Thoresen, C. J., Bono, J.E., & Patton, G. K. (2001). The job satisfaction-job performance relationship: A qualitative and quantitative review. *Psychological Bulletin*, 127(3), 376-407.
- ⁹ Wright, T., Cropanzano, R., & Bonett, D. (2007). The moderating role of employee positive well-being on the relation between job satisfaction and job performance. *Journal of Occupational Health Psychology*, 12(2), 93-104.
- Shoenfelt, E. L., & Battista, L. (2004). A laboratory study of satisfaction effects on mood state, withdrawal intentions, and organizational citizenship behavior. *Psychological Reports*, 95(3), 803-820.
- Wright, T. & Bonett, D. (2007). Job satisfaction and psychological well-being as nonadditive predictors of workplace turnover. Journal of Management, 33, 141-160.
- ¹² Kacmar, K., Carlson, D., & Brymer, R. (1999). Antecedents and consequences of organizational commitment: A comparison of two scales. *Educational and Psychological Measurement*, 59(6), 976-994.
- ¹³ Organ, D. W., & Ryan, K. (1995). A meta-analytic review of attitudinal and dispositional predictors of organizational citizenship behavior. *Journal of Applied Psychology*, 72, 75-80.
- Grafova, I., McGonagle, K., & Stafford, F.P. (2007). Functioning and well-being in the third age: 1986-2001. In J.B. James and P. Wink (Eds.). The crown of life. Dynmaics of the early postretirement period. Annual Review of Gerontology and Geriatrics, Volume 26 (pgs. 19-38). New York: Springer Publishing Company.

- World Health Organization. (2004). The World Health Report 2004: Changing History, Annex Table 3: Burden of disease in DALYs by cause, sex, and mortality stratum in WHO regions, estimates for 2002. Geneva: World Health Organization.
- ¹⁶ Substance Abuse and Mental Health Services Administration. (2007). Results from the 2006 National Survey on Drug Use and Health: National Findings (Office of Applied Studies, NSDUH Series H-32, DHHS Publication No. SMA 07-4293). Rockville, MD.
- ¹⁷ Gow, A., Pattie, A., Whiteman, M., Whalley, L., & Deary, I. (2007). Social support and successful aging. *Journal of Individual Differences, 28*(3), 103-115.
- Antonucci, T.C., Ajrouch, K.J., & Birditt, K. (2007). Social relations in the third age: Assessing strengths and challenges using the convoy model. In J.B. James and P. Wink (Eds.). The crown of life. Dynmaics of the early postretirement period. Annual Review of Gerontology and Geriatrics, Volume 26 (pgs. 193-209). New York: Springer Publishing Company.
- ¹⁹ United States Department of Labor. (2005). *Employment status of the civilian noninstitutional population by age, sex, and race.* Retrieved January 30, 2006, from http://www.bls.gov/cps/#annual
- ²⁰ Havens, J., & McNamara, T (2007, May). *Civic Engagement: Volunteering Dynamics and Flexible Work Options*. Issue Brief 7. Chestnut Hill, MA: The Center on Aging and Work/Workplace Flexbility.
- ²¹ Shilling, O. (2006). Development of life satisfaction in old age: Another view on the "paradox." Social Indicators Research 75, 241-271.
- ²² Mehlsen, M., Platz, M., & Fromholt, P. (2003). Life satisfaction across the life course: Evaluations of the most and least satisfying decades of life. *International Journal of Aging and Human Development 57*(3), 217-236.
- ²³ Johnson, W., & Krueger, R. F. (2006). How money buys happiness: Genetic and environmental processes linking finances and life satisfaction. *Journal of Personality and Social Psychology 90*(4), 680-691.
- ²⁴ Fernandez-Ballesteros, R., Zamarron, M. D., & Ruiz, M.A. (2001). The contribution of socio-demographic and psychosocial factors to life satisfaction. *Ageing and Society 21*, 25-43.
- ²⁵ Silverman, P., Hecht, L., & McMillin, D. (2000). Modeling life satisfaction among the aged: A comparison of Chinese and Americans. *Journal of Cross-Cultural Gerontology* 15, 289-305.
- ²⁶ Matz-Costa, C., & Besen, E. T. (2007). [2002 National Study of the Changing Workforce]. Unpublished raw data.
- ²⁷ Choi, N. G. (2001). Relationship between life satisfaction and postretirement employment among older women. *International Journal of Aging and Human Development 52*(1), 45-70.
- ²⁸ Aquino, J. A., Russell, D. W., Cutrona, C. E., & Altmaier, E. M. (1996). Employment status, social support, and life satisfaction among the elderly. *Journal of Counseling Psychology* 43(4), 480-489.
- ²⁹ Calvo, E. (2006, February). *Does working longer make people healthier and happier?* Retrieved April 1, 2006, from the Center for Retirement Research Web site: http://www.bc.edu/centers/crr/issues/wob_2.pdf

This work was supported by the Sloan Center on Aging and Work: Workplace Flexibility at Boston College (Sloan grant #5000719).

Issue Brief I

For previous publications, visit our website at www.bc.edu/agingandwork

Issue Briefs

```
Issue Brief 1: Older Workers: What Keeps Them Working?

Issue Brief 2: Businesses: How Are They Preparing For the Aging Workforce?

Issue Brief 3: Getting the Right Fit: Flexible Work Options and Older Workers

Issue Brief 4: How Old Are Today's Older Workers?

Issue Brief 5: One Size Doesn't Fit All: Workplace Flexibility

Issue Brief 6: Down Shifting: The Role Of Bridge Jobs After Career Employment

Issue Brief 7: Civic Engagement: Volunteering Dynamics and Flexible Work Options

Issue Brief 8: Does Health Insurance Affect The Employment of Older Workers?

Issue Brief 9: The 21st Century Multi-Generational Workplace

Issue Brief 10: Today's Multi-Generational Workforce: A Proposition of Value

Issue Brief 11: Responsive Workplaces for Older Workers: Job Quality, Flexibility and Employee Engagement

Issue Brief 12: Generational Differences in Perceptions of Older Workers' Capabilities
```

Research Highlights

Research Highlight 1: Context Matters: Insights About Older Workers From the National Study of the Changing Workforce
Research Highlight 2: The Diverse Employment Experiences of Older Men and Women in the Workforce
Research Highlight 3: The Benchmark Study, Phase I of The National Study of Business Strategy and Workforce Development
Research Highlight 4: The National Study, Phase II of The National Study of Business Strategy and Workforce Development